Border to Coast Listed Alternatives Fund

30 November 2023

Investment Objective

The Fund aims to provide a total return (income and capital) in excess of the MSCI All Country World Index (Net) over rolling 5 year periods (after calculation of the ACS Manager's Annual Management Charge, if any).

Investment Policy

The Fund invests in a diversified portfolio of listed alternative assets including infrastructure, specialist real estate, private equity and alternative credit. The Fund's investment universe differs significantly from that of its benchmark. As a result, the performance of the Fund may diverge materially from that of its benchmark over short time periods.

Key Facts

Performance Start Date

18 February 2022

Fund Type

Authorised Contractual Scheme (ACS)

Benchmark

MSCI ACWI

Base Currency

GBP Sterling

Fund Codes

GB00BPG96X05

Valuation Point

10.30pm UK time on each Dealing Day $\,$

Dealing Frequency

Monthly, on a Dealing Day

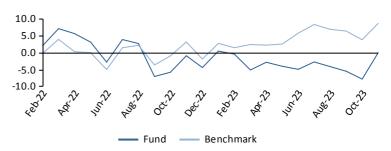
Fund Size

£1.1bn

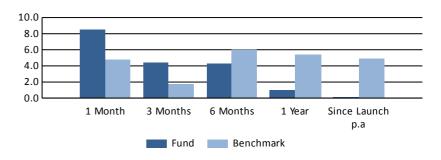
Fund Manager(s)

Ryan Boothroyd

Cumulative Performance (%) - Since Launch



Performance to Date (%)



Performance to Date (%)

	1 Month	3 Months	6 Months	1 Year	Since Launch p.a
Fund	8.54	4.37	4.22	0.93	0.08
Benchmark	4.70	1.66	6.01	5.37	4.86
Relative	3.84	2.71	-1.79	-4.45	-4.78

Calendar Year Performance (%)

	YTD
Fund	4.67
Benchmark	10.79
Relative	-6.13

Border to Coast Listed Alternatives Fund

30 November 2023

Key Statistics

Tracking error	7.67
Information ratio	-0.80
Beta	1.08
Fund volatility	14.99
Benchmark volatility	11.92
Fund Sharpe ratio	-0.19
Benchmark Sharpe ratio	0.27
Correlation	0.86

Top 10 Stock Positions by Weight (%)

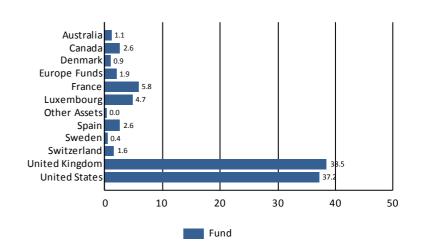
American Tower	4.67
VINCI	4.34
Equinix	3.94
Tritax Big Box REIT	3.92
Cheniere Energy	3.71
Welltower	3.63
Primary Health Properties	3.29
KKR & Co	3.08
LXI REIT	3.03
Ares Capital	3.00

Contact us www.bordertocoast.org.uk
Border to Coast Pensions Partnership Toronto Square, Leeds, LS1 2HJ Tel 0113 4872550

Asset Class Positions by Weight(%)

	Fund Weight	Strategic Weight	Difference
Private Equity	18.7	20.0	-1.3
Alternative Credit	20.1	20.0	0.1
Infrastructure	28.9	30.0	-1.1
Specialist Real Estate	29.5	30.0	-0.5
Other	2.8	0.0	2.8

Regional Breakdown (%)



Border to Coast Listed Alternatives Fund

30 November 2023

Past performance is not a guide to future performance.

Performance source: Northern Trust, mid to mid. Performance has been calculated over the stated period on the share price performance basis and net of fees.

Benchmark source: MSCI. Neither MSCI nor any party involved in or related to compiling, computing or creating the MSCI data makes any express or implied warranties or representations with respect to such data (or the results to be obtained by the use thereof), and all such parties hereby expressly disclaim all warranties of originality, accuracy, completeness, merchantability or fitness for a particular purpose with respect to any such data. Without limiting any of the foregoing, in no event shall MSCI, any of its affiliates or any third party involved in or related to compiling, computing or creating the data have any liability for any direct, indirect, special, punitive, consequential or any other damages (including lost profits) even if notified of the possibility of such damages. No further distribution or dissemination of the MSCI data is permitted without MSCI's express written consent.

Disclaimers

The material in this factsheet has been prepared by Border to Coast Pensions Partnership Limited (Border to Coast) and is current as at the date of this factsheet. This information is given in summary form and does not purport to be complete. Information in this factsheet, including any forecast financial information, should not be considered as advice or a recommendation to investors or potential investors in relation to holding, purchasing or selling securities or other financial products or instruments and does not take into account your particular investment objectives, financial situation or needs. Before acting on any information you should consider the appropriateness of the information having regard to these matters, any relevant offer document and in particular, you should seek independent financial advice. All securities and financial product or instrument transactions involve risks, which include (among others) the risk of adverse or unanticipated market, financial or political developments and, in international transactions, currency risk. This factsheet may contain forward looking statements including statements regarding our intent, belief or current expectations with respect to Border to Coasts businesses and operations, market conditions, results of operation and financial condition, capital adequacy, specific provisions and risk management practices. Readers are cautioned not to place undue reliance on these forward looking statements. Border to Coast does not undertake any obligation to publicly release the result of any revisions to these forward looking statements to reflect events or circumstances after the date hereof to reflect the occurrence of unanticipated events. While due care has been used in the preparation of any forecast information, actual results may vary in a materially positive or negative manner. Forecasts and hypothetical examples are subject to uncertainty and contingencies outside Border to Coasts control. Past performance is not a reliable indication of future performance. The information in this factsheet is provided as is and as available and is used at the recipients own risk. To the fullest extent available by law, Border to Coast accepts no liability (including tort, strict liability or otherwise) for any loss or damage arising from any use of, or reliance on, any information provided in this factsheet howsoever caused.

This Fund is for professional investors only. This factsheet is not to be distributed further without the prior permission of Border to Coast, as the Fund is for customers' sole use.

Border to Coast is authorised and regulated by the Financial Conduct Authority 12 Endeavour Square London E20 1JN (FRN800511).