

Border to Coast Overseas Developed Markets Equity Fund 31 December 2023

Investment Objective

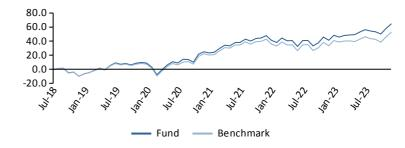
The fund aims to provide a total return (income and capital) which outperforms the total return of the Benchmark by at least 1% per annum over rolling 3 year periods (before calculation of the management fee).

Investment Policy

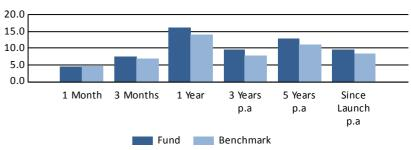
The fund invests primarily in listed equities of companies from Overseas Developed countries which are included in the Index. The fund is not currently using derivatives for either investment or efficient portfolio management purposes. In the event that Border to Coast intends to use derivatives for either of those purposes within the fund it will give Unitholders 30 days' notice, and may make use of stock lending.

Key Facts	5.0			-	-				H
Performance Start Date	0.0 l	1	Month	3 M	onths	1 Ye	ar	3 Years	s 5 Ye
July 2018								p.a	р
nd Type					Fu	und	Be	enchma	ark
horised Contractual Scheme (ACS)									
nchmark	Perfo	rmano	e to D	ate	(%)				
% S&P 500			1 Moi	nth	3 Mo	nths	1 Ye	ar	3 Years
6 FTSE Developed Europe ex UK									p.a
% FTSE Developed Asia Pacific ex Japan									
0% FTSE Japan	Fund		4.23	3	7.2	9	16.2	22	9.55
ase Currency	Benchma	rk	4.67	4.67 6.93		3	14.15		7.75
P Sterling	Relative		-0.4	4	0.3	6	2.0	7	1.80
nd Codes	Calen	dar Ye	ear Per	forr	nance	e (%))		
00BDD86R02									
aluation Point			YTD		023	202	22	2021	20
0.30pm UK time on each Dealing Day									
	Fund		16.22	1	6.22	-4.4	40	18.32	13.
ealing Frequency	Benchma	ark	14.15	1	4.15	-6.4	42	17.13	12.
ch Wednesday that is also a business day	Relative		2.07	2	2.07	2.0)2	1.19	1.4
und Size									
5.8bn									
nd Manager(s)									
ean Beck/Amit Taank/Hernan Enriquez/John Lothian									

Cumulative Performance (%) - Since Launch



Performance to Date (%)



	1 Month	3 Months	1 Year	3 Years p.a	5 Years p.a	Since Launcl p.a			
Fund	4.23	7.29	16.22	9.55	12.74	9.65			
Benchmark	4.67	6.93	14.15	7.75	11.02	8.17			

1.72

1.48

	YTD	2023	2022	2021	2020	2019
Fund	16.22	16.22	-4.40	18.32	13.77	21.77
Benchmark	14.15	14.15	-6.42	17.13	12.33	20.02
Relative	2.07	2.07	2.02	1.19	1.45	1.75



Regional Breakdown (%)

Border to Coast Overseas Developed Markets Equity Fund 31 December 2023

Key Statistics Since Inception

1.05
1.44
0.99
13.11
13.26
0.66
0.54
1.00

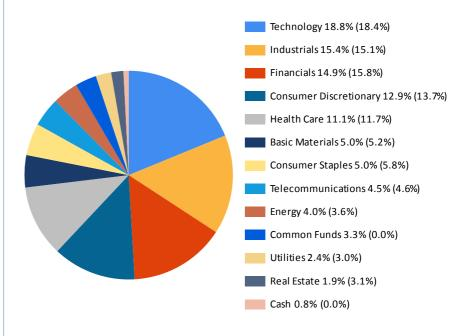
Largest Relative Over/ Underweight Stock Positions (%)

+3.10
+1.12
+0.63
+0.57
+0.49
-0.70
-0.69
-0.40
-0.27
-0.27

Contact us www.bordertocoast.org.uk Border to Coast Pensions Partnership Toronto Square, Leeds, LS1 2HJ Tel 0113 4872550

20.1 Asia Pacific ex Japan 20.0 30.2 Europe ex UK 30.0 9.7 Japan 10.0 39.2 United States 40.0 0 10 20 30 40 50 Fund Benchmark

Sector Breakdown (%)



Note: Benchmark breakdown shown in brackets.



Border to Coast Overseas Developed Markets Equity Fund 31 December 2023

Past performance is not a guide to future performance.

Performance source: Northern Trust, mid to mid. Performance has been calculated over the stated period on the share price performance basis and net of fees.

Benchmark source: FTSE International Limited (FTSE) © FTSE 2021. FTSE[®] is a trade mark of the London Stock Exchange Group companies and is used by FTSE International Limited under licence. All rights in the FTSE indices and / or FTSE ratings vest in FTSE and/or its licensors. Neither FTSE nor its licensors accept any liability for any errors or omissions in the FTSE indices and / or FTSE ratings or underlying data. No further distribution of FTSE Data is permitted without FTSEs express written consent.

S&P Global Inc.(S&P) All rights in the S&P indices and/or S&P ratings vest in S&P and/or its licensors. Neither S&P nor its licensors accept any liability for any errors or omissions in the S&P indices and / or S&P ratings or underlying data. No further distribution of S&P Data is permitted without S&Ps express written consent.

Disclaimers

The material in this factsheet has been prepared by Border to Coast Pensions Partnership Limited (Border to Coast) and is current as at the date of this factsheet. This information is given in summary form and does not purport to be complete. Information in this factsheet, including any forecast financial information, should not be considered as advice or a recommendation to investors or potential investors in relation to holding, purchasing or selling securities or other financial products or instruments and does not take into account your particular investment objectives, financial situation or needs. Before acting on any information you should consider the appropriateness of the information having regard to these matters, any relevant offer document and in particular, you should seek independent financial advice. All securities and financial product or instrument transactions involve risks, which include (among others) the risk of adverse or unanticipated market, financial or political developments and, in international transactions, currency risk. This factsheet may contain forward looking statements including statements regarding our intent, belief or current expectations with respect to Border to Coasts businesses and operations, market conditions, results of operation and financial condition, capital adequacy, specific provisions and risk management practices. Readers are cautioned not to place undue reliance on these forward looking statements. Border to Coast does not undertake any obligation to publicly release the result of any revisions to these forward looking statements to reflect events or circumstance after the date hereof to reflect the occurrence of unanticipated events. While due care has been used in the preparation of any forecast information, actual results may vary in a materially positive or negative manner. Forecasts and hypothetical examples are subject to uncertainty and contingencies outside Border to Coast control. Past performance is not a reliable indication of future performance.

This Fund is for professional investors only. This factsheet is not to be distributed further without the prior permission of Border to Coast, as the Fund is for customers' sole use.

Border to Coast is authorised and regulated by the Financial Conduct Authority 12 Endeavour Square London E20 1JN (FRN800511).