Border to Coast Emerging Markets Equity Fund

29 February 2024

Investment Objective

The Fund aims to provide a total return (income and capital) which outperforms the total return of the Benchmark by at least 1.5% per annum over rolling three years periods (after fees and expenses).

Investment Policy

The fund invests primarily in listed equities of companies which are included in the benchmark. The fund is not currently using derivatives for either investment or efficient portfolio management purposes. In the event that Border to Coast intends to use derivatives for either of those purposes within the fund it will give Unitholders 30 days' notice, and may make use of stock lending.

Key Facts

Performance Start Date

22 October 2018

Fund Type

Authorised Contractual Scheme (ACS)

Benchmark

FTSE Emerging Markets (Net)*

Base Currency

GBP Sterling

Fund Codes

GB00BDD86M56

Valuation Point

10.30pm UK time on each Dealing Day

Dealing Frequency

Each Wednesday that is also a business day

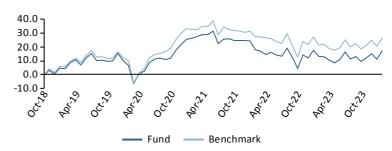
Fund Size

£1.2bn

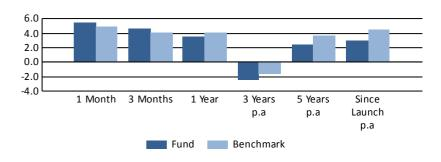
Fund Manager(s)

Anthony Petalas/Luc Pascal

Cumulative Performance (%) - Since Launch



Performance to Date (%)



Performance to Date (%)

		1 Month	3 Months	1 Year	3 Years p.a	5 Years p.a	Since Launch p.a
	Fund	5.47	4.61	3.53	-2.47	2.40	3.00
	Benchmark	4.88	4.14	4.08	-1.64	3.68	4.47
	Relative	0.59	0.48	-0.55	-0.83	-1.28	-1.47

Calendar Year Performance (%)

	YTD	2023	2022	2021	2020	2019
Fund	1.83	2.73	-10.17	2.26	5.75	14.87
Benchmark	1.27	2.52	-6.84	0.42	11.63	14.84
Relative	0.56	0.22	-3.33	1.84	-5.88	0.03

Border to Coast Emerging Markets Equity Fund

29 February 2024

Key Statistics Since Inception

Tracking error	2.99
Information ratio	-0.42
Beta	0.94
Fund volatility	13.33
Benchmark volatility	13.92
Fund Sharpe ratio	0.17
Benchmark Sharpe ratio	0.25
Correlation	0.98

Largest Relative Over/ Underweight Stock Positions (%)

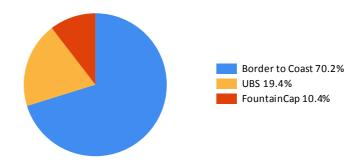
Kweichow Moutai	+2.42
Netease	+2.03
Gedeon Richter	+1.69
тс	+1.53
Itau Unibanco	+1.52
Alibaba	-1.19
Infosys	-1.06
China Construction Bank	-0.87
PDD Holdings	-0.84
ICBC	-0.61

Contact us www.bordertocoast.org.uk Border to Coast Pensions Partnership Toronto Square, Leeds, LS1 2HJ Tel 0113 4872550

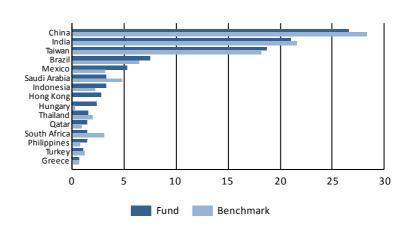
Largest Relative Over/Underweight Sector Positions (%)

Consumer Staples	+3.65
Industrials	+2.60
Health Care	+2.58
Energy	+0.80
Real Estate	+0.74
Utilities	-3.80
Telecommunications	-3.35
Basic Materials	-2.49
Technology	-1.08
Financials	-0.69

Manager Breakdown (%)



Regional Breakdown (%)





Border to Coast Emerging Markets Equity Fund

29 February 2024

Past performance is not a guide to future performance.

Performance source: Northern Trust, mid to mid. Performance has been calculated over the stated period on the share price performance basis and net of fees.

Benchmark source: FTSE International Limited (FTSE) © FTSE 2021. FTSE® is a trade mark of the London Stock Exchange Group companies and is used by FTSE International Limited under licence. All rights in the FTSE indices and / or FTSE ratings vest in FTSE and/or its licensors. Neither FTSE nor its licensors accept any liability for any errors or omissions in the FTSE indices and / or FTSE ratings or underlying data. No further distribution of FTSE Data is permitted without FTSEs express written consent.

* Benchmark: S&P Emerging Markets BMI (Net) between 22nd October 2018 to 9th April 2021

Benchmark equal to fund return between 10th April to 28th April 2021 (Performance holiday for fund restructure)

+ Investment Objective Target: +1% between 22nd October 2018 to 9th April 2021

Target equal to fund return between 10th April to 28th April 2021 (Performance holiday for fund restructure)

Disclaimers

The material in this factsheet has been prepared by Border to Coast Pensions Partnership Limited (Border to Coast) and is current as at the date of this factsheet. This information is given in summary form and does not purport to be complete. Information in this factsheet, including any forecast financial information, should not be considered as advice or a recommendation to investors or potential investors in relation to holding, purchasing or selling securities or other financial products or instruments and does not take into account your particular investment objectives, financial situation or needs. Before acting on any information you should consider the appropriateness of the information having regard to these matters, any relevant offer document and in particular, you should seek independent financial advice. All securities and financial product or instrument transactions involve risks, which include (among others) the risk of adverse or unanticipated market, financial or political developments and, in international transactions, currency risk. This factsheet may contain forward looking statements including statements regarding our intent, belief or current expectations with respect to Border to Coasts businesses and operations, market conditions, results of operation and financial condition, capital adequacy, specific provisions and risk management practices. Readers are cautioned not to place undue reliance on these forward looking statements. Border to Coast does not undertake any obligation to publicly release the result of any revisions to these forward looking statements to reflect events or circumstances after the date hereof to reflect the occurrence of unanticipated events. While due care has been used in the preparation of any forecast information, actual results may vary in a materially positive or negative manner. Forecasts and hypothetical examples are subject to uncertainty and contingencies outside Border to Coasts control. Past performance is not a reliable indication of future performanc

This Fund is for professional investors only. This factsheet is not to be distributed further without the prior permission of Border to Coast, as the Fund is for customers' sole use.

Border to Coast is authorised and regulated by the Financial Conduct Authority 12 Endeavour Square London E20 1JN (FRN800511).